
Karnov Group Interim Report Q1

Pontus Bodelsson, President and CEO Magnus Hansson, Group CFO May 3rd, 2024





Q1 highlights and operational outlook Pontus Bodelsson

Highlights Q1

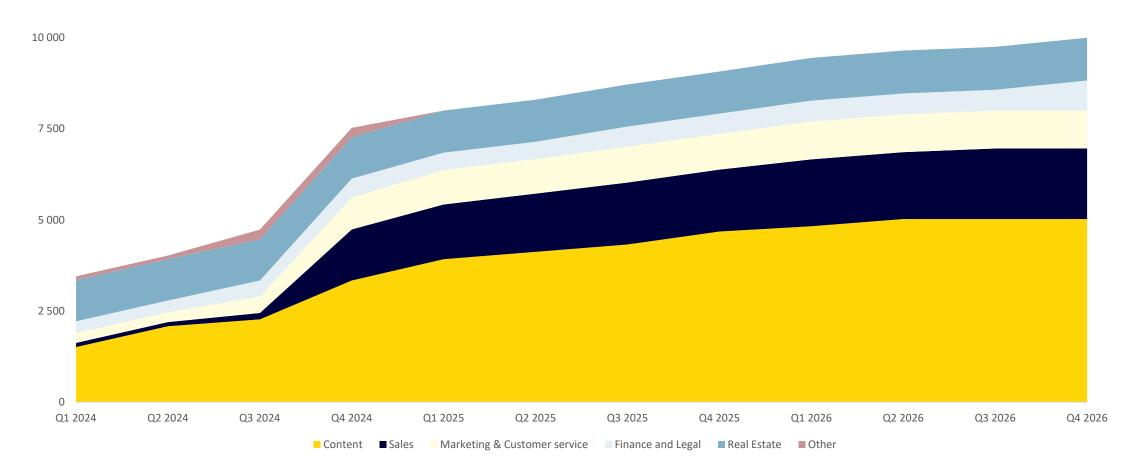
Progressing with the efficiency initiatives and acquisition within EHS for further profitable growth



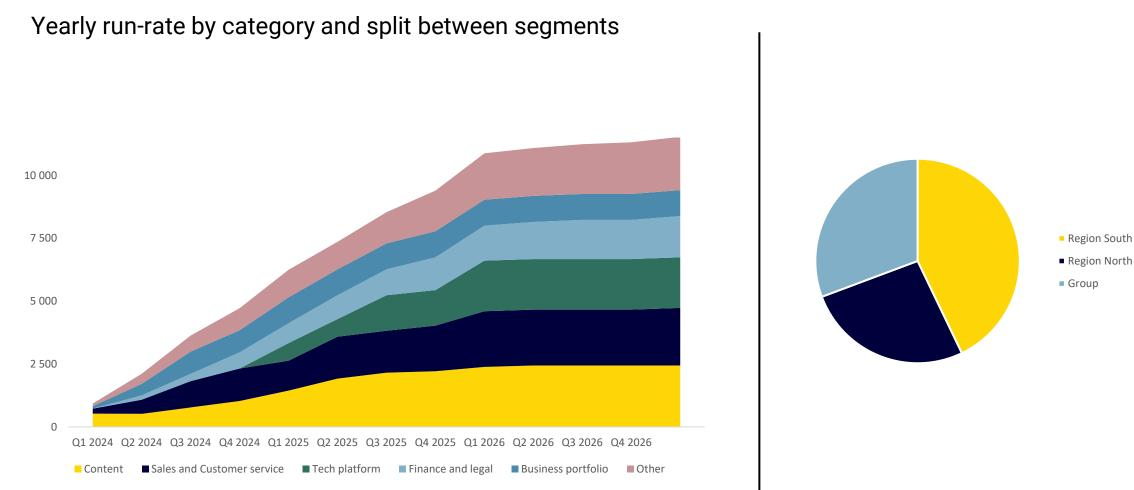


Region South cost-synergies effects

Yearly run-rate by category

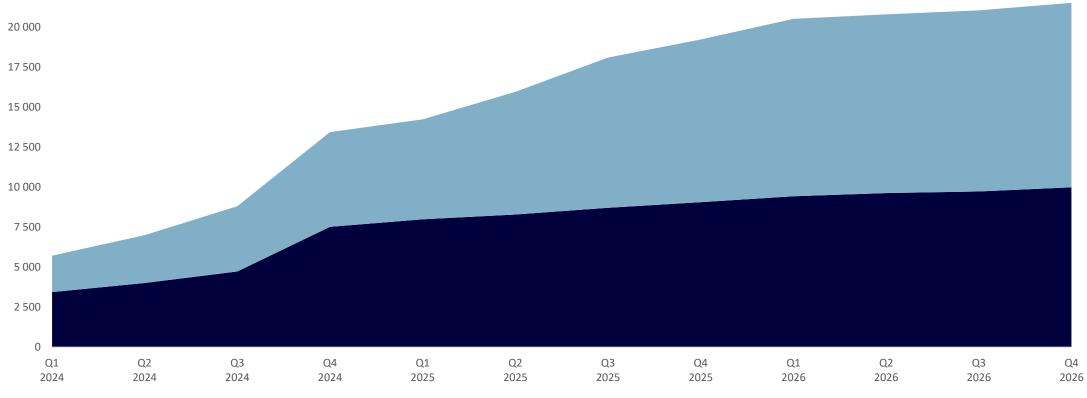


Acceleration Initiative cost-synergies effects



Initiatives cost-synergies effect

The total cost-synergies of EUR 20 m will come progressively over the period



■ Region South integration ■ Acceleration Initiative



Tailwinds within the legal information market

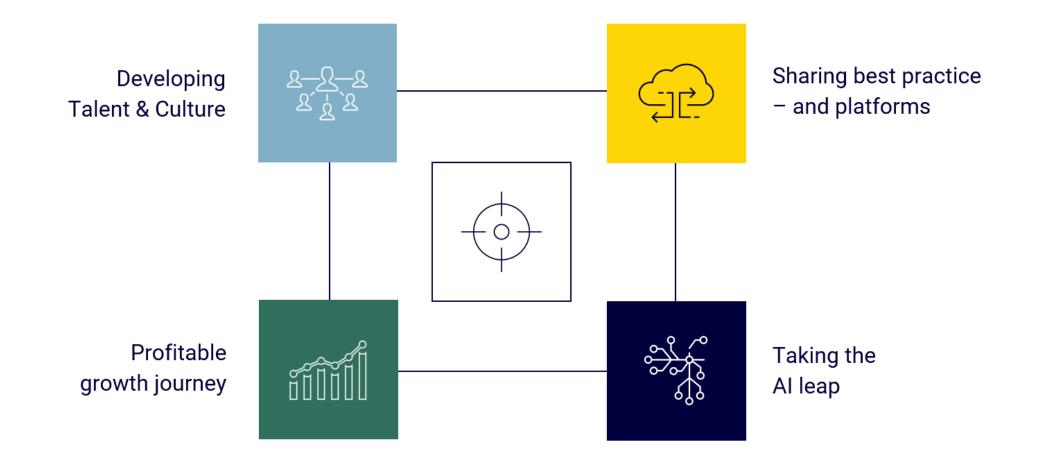
- Increasing number of laws and regulations
- Increasing complexity in legislation
- Generative AI is a paradigm shift



Key comments

- Rising number of laws and regulations as well as increased complexity of legislation and compliance
 - Growing demand for trusted, accurate legal information solutions
 - Customers search for efficient display of best practice and know-how from legal professionals
- Generative AI transforms the way professionals work with legal information
- > Karnov well positioned to capture these opportunities
 - > Proprietary content
 - > Strong local market positions
 - Robust capital capacity from our free cash flow after completing the two efficiency initiatives

Strategic focus areas for 2024-2026





Strong start to the year in Region North

Growing in the public sector and acquisition of EHS business for further profitable growth



Key comments

- > Growth mainly driven by online sales
 - Drivers are volume, value enhancements and annual price increases
 - > Growing market share within the public sector
- > Strong performance within T&A and EHS
 - > DIBkunnskap has now launched its ESG solution
 - Strong market interest and impressive sales numbers from launch
 - Acquisition of QSE Conseil & Performance SAS in France*
 - The acquisition provides Karnov Group a strong presence in the local French EHS market and also accelerates the European expansion within EHS

*EHS businesses are reported in the Region North segment



Ahead of plan in Region South

Launch of new Al-based feature in Spain



Key comments

- Stable net sales following product rationalisation and optimisation of the Spanish sales force
- > Synergies coming through as expected
- > Spanish merger ahead of plan
 - Close to 70% of the content merged onto the common tech platform
 - > Merger continues in parallel with the Acceleration Initiative
- > Launch of AI notifications on Aranzadi Fusion
 - > Combining content and workflow enhanced by AI

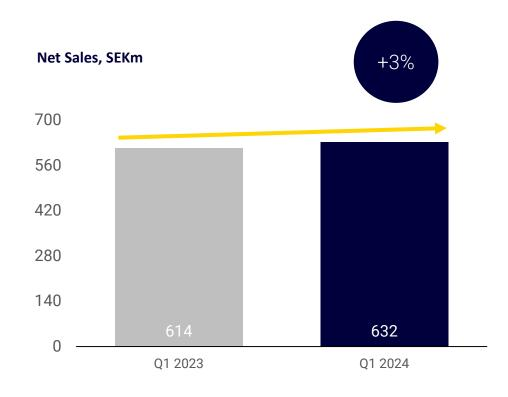


Financial development Magnus Hansson

Net sales

Net sales growth driven by increasing online sales

GROUP



Key comments

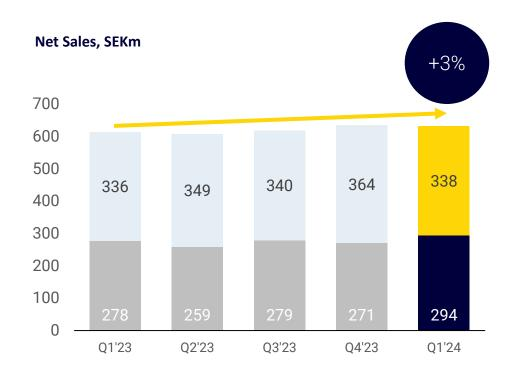
- Net sales growth of 3% in the quarter
 - Increased sales of online solutions and increased sales of legal training in France
 - Growth driven by user increase, value enhancements and annual price adjustments
 - > The weak SEK have a slight positive impact on net sales



Net sales per segment

The Group's organic growth driven by Region North

GROUP



Key comments

- Group net sales reached SEK 632 m (614).
 - Organic growth (constant currency) was 2.5% and the FX effect was 0.4%
 - Organic growth of 5.7% in Region North
 - Region South flat compared to the previous year in line with expectations
 - Organic growth driven by online sales within public sector and supported by EHS and T&A

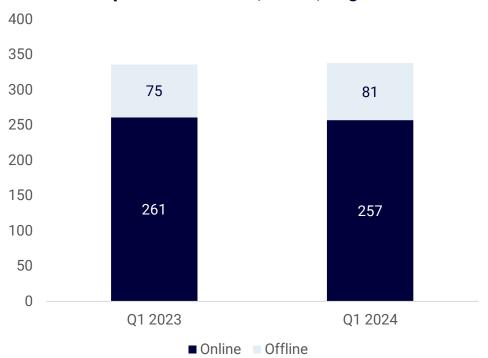
IIIKARNOV GROUP

Region South Region South Region North Region North Q1 2024 PRESENTATION 13

Strong development in online sales

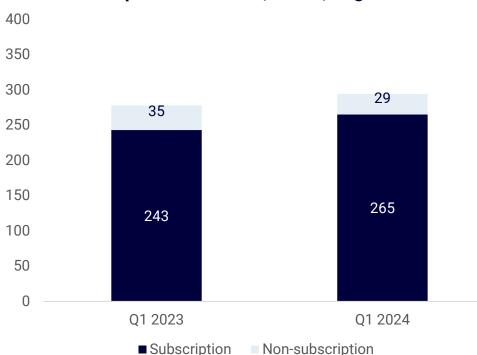
Strong growth in online sales in Region North supported by stable sales in Region South





Sales split online/offline, MSEK, Region South

High portion of subscriptions paid in advance



Sales split sub/non-sub, MSEK, Region North

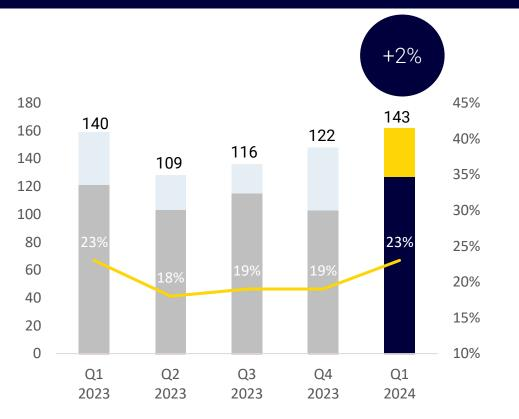


Sales split sub/non-sub, MSEK, Region South

Adjusted EBITA

Solid margin with harvested synergies off-set by higher depreciations

GROUP



Key comments

- > Adjusted EBITA amounted to SEK 143 m (140)
- > Group adjusted EBITA margin was 22.7% (22.9%)
 - Lower COGS and other opex due to product mix off-set by increased D&A of SEK 6 m from capitalised development
- > Total annual run-rate synergies of EUR 5 m
 - Acceleration Initiative generated annual run-rate synergies of EUR 2 m no impact in Q1

Region South Region South

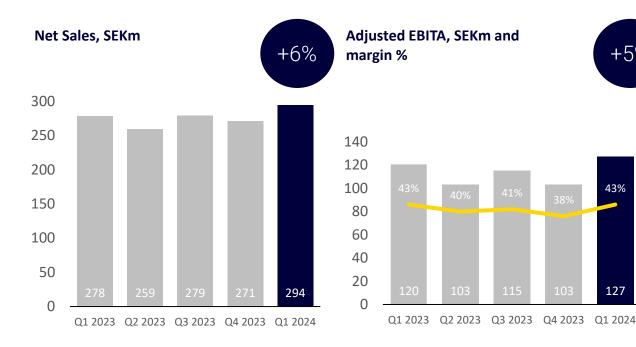
Region North

Region North

Strong start to the year in Region North

Strong organic growth with operational leverage

REGION NORTH





127

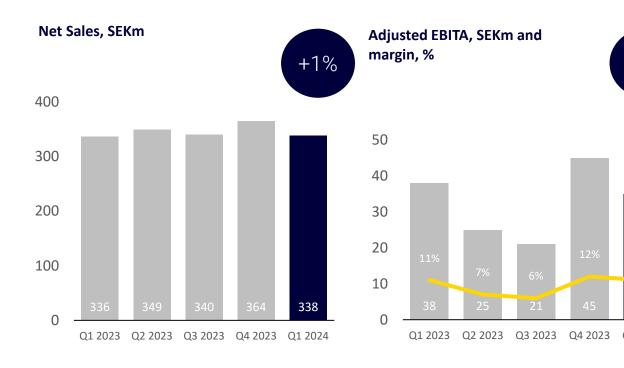
Key comments

- Organic growth (constant currency) was 5.7%.
 - Growth driven by online sales of legal information solutions. Increased market share within the public sector.
- Tailwind within FHS and T&A markets
 - EHS businesses and DIBkunnskap deliver strong growth >
- Adjusted EBITA margin was 43.2% (43.4)
 - Operational leverage from increased net sales off-set by increased D&A of SEK 3 m from capitalised development

Region South integration ahead of plan

Cost synergies coming through according to plan

REGION SOUTH



Key comments -6% Organic growth -0.1% Growth in the guarter due to FX effects of 0.7% Good traction in legal training sales in France Adjusted EBITA margin 10.5% (11.2) Increased D&A of SEK 3 m from capitalised development Annual run-rate synergies of EUR 3.4 m from the integration Synergies coming through according to plan and amount to 0.8 MEUR in the quarter Q1 2024

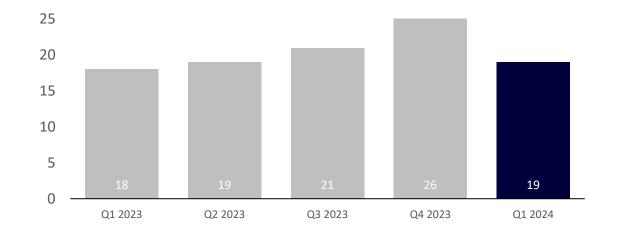
11%

35

Group functions

GROUP FUNCTIONS

Adjusted EBITA, SEKm and margin, %



Key comments

- Group Functions consists of the units taking responsibility for Group wide tasks
 - > Underlying cost base excluding ordinary D&A unchanged in Region North and Group Functions

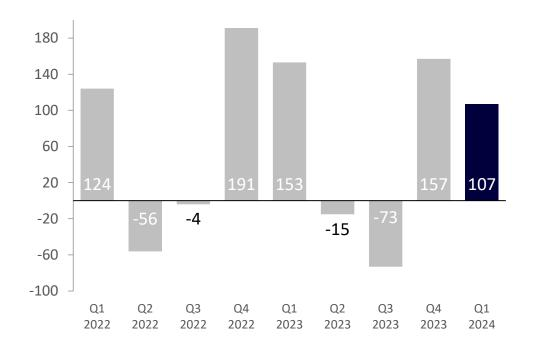


Leverage at 2.7x

Adjusted free cash flow of SEK 107 m in the quarter

GROUP

Adj. free cash flow, SEKm



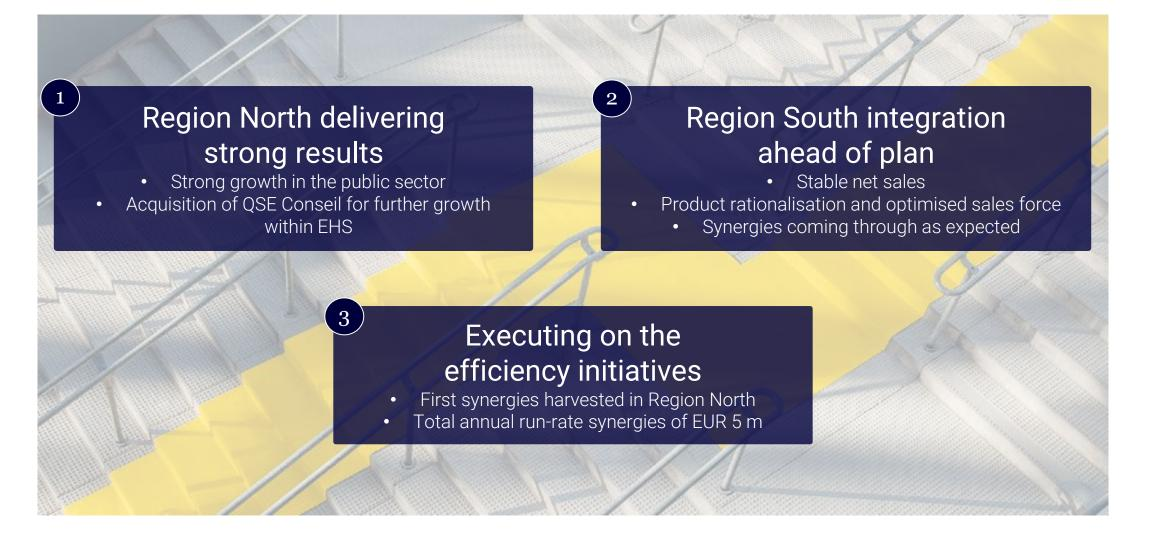
Key comments

- > Adjusted free cash flow amounted to SEK 107 m (153)
 - Adj. free cash flow impacted by timing of tax payments and changes in net working capital due to timing of invoicing in Region South

Leverage of 2.7x

- > Well-below the financial target of $\leq 3.0x$
- Karnov Group continues to invest in the costefficiency initiatives for improved profitability while improving leverage

Mission-critical solutions to legal professionals







Better decisions, faster

Find what you need, trust what you find and do it quickly.

For more information visit www.karnovgroup.com



Appendix





Important information

The following applies to this document, the oral presentation of the information in this document by Karnov or any person on behalf of Karnov, and any question-and-answer session that follows the oral presentation.

This presentation may contain forward-looking statements that reflect Karnov's current views with respect to future events as well as potential financial results and operational performance. Forward-looking statements, as a general manner, are all statements other than statements as to historical facts or present facts or circumstances as well as other statements regarding present facts or circumstances. The words "believe", "expect", "mean to", "intend", "estimate", "anticipate", "assume", "predict", "can", "will", "shall", "should", "consider", "may", "might", "plan to", "aim", "potential", "calculate", "as far as is known", or in each case, their negative, or similar expressions, identify certain of these forward-looking statements. Other forward-looking statements can be identified by the context in which they are used. Although Karnov believes that the expectations reflected in such forward-looking statements are reasonable, Karnov can give no assurances that the forward-looking statements will materialise or prove to be correct. Because these statements are based on assumptions or estimates and are subject to risks and uncertainties, the actual results or outcome could differ materially from those set out in the forward-looking statements as a result of many factors, including factors outside Karnov's control. Any forward-looking statements included in this presentation speak only as at the date of this presentation. Information in this presentation may be changed, added to or corrected without advance notification but Karnov undertakes no obligation to publicly update or revise any information, including any forward-looking statements, whether as a result of new information, future events or otherwise.

